Using New and Stable Wavelet Coefficients in Instrument Sound Analysis

João Cândido Dovicchi*

Abstract

This paper presents results of new wavelet coefficients tests and application to bassoon and French horn sound analysis. The coefficients were constructed based on musical chromatic intervals and applied to dilation equation to yield wavelet filter coefficients. Some examples compare results of recorded and inverse transformed signals showing the possibilities of their application to sound analysis of data segments of interest.

Introduction

Researches for methods of sound synthesis that can reproduce accoustic instruments depend on analysis methods that provide efficient and easy to compute transfer functions of natural sounds. Besides this, powerful analysis tools can be used to produce new sounds that can applied to electroacoustic music which are not yet explored.

During the last two decades there have been great interest on functions that, as transforms, can be used in analysis and synthesis of sound events. Among them, wavelets have called attention of scientists of many subjects who search for new methods for signal analysis, filtering and reconstruction [1, 18]. Wavelets have been used in image processing [1, 2], restoration of recordings [13], seismology [14], economy [11], among other subjects. As the Discrete Fourier Transform (DFT), the Discrete Wavelet Transform (DWT) are linear operations performed on a 2^n vector that yields another vector of the same size and, as orthogonal function they are inversible like other transforms. The idea in wavelet filtering is to use variable scales in time and frequency domains which can sparsely represent each data set when we apply a proper wavelet function. This means that each data interval can be amplified for further analysis of each component in its corresponding scale.

Grossman and Morlet's work [12] at the end of the 70's played an important role in engineering and mathematics research of bases for harmonic analysis on other function spaces. Searching for square integrals of (ax + b), they faced the problem of a base

^{*}Adjunt Professor at Univ. Fed. Uberlândia - Researcher at Advanced Center for Sonic Computing (NACS/UFU)

construction for $L^2(R)^1$ from a discrete set of ax + b. They have shown that if there is a function $\psi_{(a,b)}(t) \in \Re$, its elements can be used as an orthogonal base (see eq. 1) or, each finite energy data of a signal can be represented as a linear combination of $\psi_{(a,b)}(t)$ and its coefficients can be represented by their scalar products $\int_{-\infty}^{\infty} \psi_{(a,b)}(t) dt$, which measure the fluctuation of the signal f(t) around b on scale a.

$$\psi_{(a,b)}(t) = \frac{1}{\sqrt{a}} \cdot \psi\left(\frac{t-b}{a}\right), \qquad a > 0, \qquad b \in \Re.$$
(1)

Meyer [17] has found a special smooth function which he called Wavelet because of its oscillation around the x axis. This function approximates to zero at $\pm \infty$ and its discrete orbit yields a Hilbert base for $L^2(R)$ and also an unconditional base for all the Banach spaces². Lemarié [15] has also used it to prove basic facts of Calderón-Zigmund algebra, but only a few years ago, Daubechies [5] developed an algorithm to construct other wavelets for some particular spaces of functions including orthonormal wavelets with compact support.

The advantage of DWT over DFT methods is that Fourier basis are frequency dependent but not time dependent, which means that small changes in frequency domain produce changes all over the time domain. Wavelets depend on frequency domain (via dilation³) and of time domain (via translation⁴) which is an advantage. For a more detailed approach see [20].

DWT is the most recent solution to DFT limitations once it can solve the problem of specific event localization in a signal through scaling and modular windowing of the function. Wavelets transform functions allow a more compact representation when compared to other transform methods and can be used for analysis, synthesis and compression of signals, images and other numerical analysis.

In recent researches [7, 9] we have presented new set of coefficients based on chromatic subdivision of the musical scale and showed its applicability to sound signals analysis. We have also presented some results of a combined method of signal processing using the Short Time Fourier Transform (STFT) to test results achieved with DWT [8].

Multiresolution Analysis

Multiresolution analysis (MRA) [6] can be done through a scaling function ϕ which is a sequence of near subspaces \mathbf{V}_i in $\mathbf{L}^2[-\infty, +\infty]$ or:

$$\cdots V_{-2} \subset V_{-1} \subset V_0 \subset V_1 \subset V_2 \subset \cdots$$

and satisfies the following properties:

 $^{^{1}}L^{2}(R)$, is called Hilbert space, a sequence $x = (\lambda_{k})$ of complex numbers λ , where: $\lambda = (\alpha + \alpha)$ $i\beta$), $\alpha, \beta \in \Re$, of square sums: $\sum_{1}^{\infty} |\lambda_k| < \infty$. ²set of continuous linear applications on a normed space L^2 , where: $\Lambda(L) = \mathbf{T} : L \to L$.

³Function that takes a vector and returns another multiplied by a scalar: $\vec{v} \to \lambda \vec{v}$, where λ is any scalar and \overrightarrow{v} any vector in any space.

⁴Function that sums a constant vector \vec{k} to any other: $\vec{v} \to \vec{k} + \vec{v}$, where \vec{v} and \vec{k} are vectors in any space.

- 1. Density or $\cup_j V_j$ is dense in $\mathbf{L}^2[-\infty, +\infty]$.
- 2. Separation or $\cap_j V_j = 0$.
- 3. Scalability or $f(t) \in V_j \iff f(2t) \in V_{j+1}$ for all integers j and arbitrary f.
- 4. Orthonormality or function $\phi(t-k)$, for $k = 0, \pm 1, \pm 2, \ldots$ forms an orthonormal base for V_0 .

The MRA $\{V_j\}$ is generated by the scaling function ϕ where, for each j the subspace V_j is generated by ϕ_k^j , for $k = 0, \pm 1, \pm 2, \ldots$ and, since $\{\phi_k^j\}$ is an orthonormal basis in V_j for each $j = 0, \pm 1, \pm 2, \ldots$, consider that $\phi \in V_0 \subset V_1$, so it can be written:

$$\phi(t) = \sum_{-\infty}^{+\infty} h_k \phi_k^1(t) \qquad \text{or} \tag{2}$$

$$\phi(t) = \sqrt{2} \sum_{-\infty}^{+\infty} h_k \phi(2t - k).$$
(3)

Equation 3 is called *dilation equation*, and its coefficients h_k are the *wavelet filter* coefficients of the MRA⁵.

Fourier transform of the *dilation equation* can be calculated from:

$$\hat{\phi}(\xi) = \left(\frac{1}{\sqrt{2}}\sum_{-\infty}^{+\infty} h_k e^{-ik\xi/2}\right) \hat{\phi}\left(\frac{\xi}{2}\right).$$
(4)

Wavelet Coefficients

As shown by Daubechies and others [6], coefficients of a wavelet filter must satisfy the equation:

$$\sum_{-\infty}^{+\infty} |h_k|^2 = 1,$$
(5)

and, once $\|\phi\| = 1$ [18], h_k can be written as:

$$h_k = \int_{-\infty}^{+\infty} \phi(t) \overline{\phi_k^1(t)} dt$$
(6)

$$= \sqrt{2} \int_{-\infty}^{+\infty} \phi(t) \overline{\phi(2t-k)} dt \tag{7}$$

The orthogonality of ϕ or

⁵Characterization of *scaling functions* is a bit more complicated than sequences of complex numbers of the wavelet filter. Once we calculate the wavelet coefficients the *scaling function* ϕ can be obtained from equation 3.

$$\int_{-\infty}^{+\infty} \phi(t) \overline{\phi(t-k)} dt = \delta(k,0), \tag{8}$$

where δ is the Kronecker symbol⁶, can be calculated from the dilation equation.

$$\sum_{m} \sum_{n} h_m \overline{h_n} 2 \int_{-\infty}^{+\infty} \phi(2t-m) \overline{\phi(2t-2k-n)} dt = \delta(k,0)c.$$
(9)

Equation 9 can be expressed as \sum_m or

$$\sum_{m} h_m \overline{h_{m+2k}} = \delta(k,0), \tag{10}$$

where k is an arbitrary integer⁷. If we assume that ϕ can be integrated and

$$I = \int_{-\infty}^{+\infty} \phi(t)dt \neq 0 \tag{11}$$

we can integrate both sides of the *dilation equation* as

$$\int_{-\infty}^{+\infty} \phi(t)dt = \sqrt{2} \sum_{-\infty}^{+\infty} h_k \int_{-\infty}^{+\infty} \phi(2t-k)dt = \frac{1}{\sqrt{2}} \sum_{-\infty}^{+\infty} h_k \int_{-\infty}^{+\infty} \phi(s)ds$$
(12)

So, if we equal first and third parts of equation 12 divided by I (see equation 11), we have:

$$\sum_{-\infty}^{+\infty} h_k = \sqrt{2}.$$
(13)

Methods

We carried out the analysis of recorded sound frequencies of French horn and bassoon using the attack and steady-state transients. Analysis methods were done as previously described [7] applying the DWT, splitting low-pass window, thresholding, high-pass recover and inverse DWT. Using Pollen's parametric equations [19] we proceed the calculation of two sets of wavelet coefficients (chroma4 and chroma6). Cody and Daubechies [3, 6] also described the calculus of the space parameter⁸ of a system h_n for $-2 \le n \le 3$, which can be obtained from:

$$h_{-2} = \frac{(1 + \cos \alpha + \sin \alpha) \cdot (1 - \cos \beta - \sin \beta) + 2\sin \beta \cos \alpha}{4}$$
(14)

⁶A function is said to have a δ Kronecker when it has only two values 0 and 1.

⁷Note that $\sum_{m} |h_{m}|^{2} = 1$ is a special case of k = 0. ⁸A space parameter is a set of solutions that map a set of functions into one or more variables or parameters

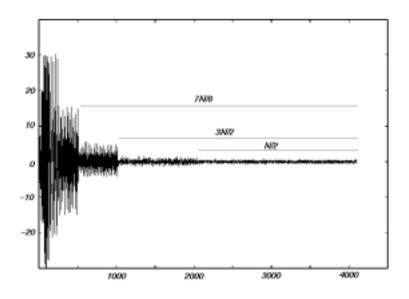


Figure 1: Example of the splitting algorithm of the transformed signal (the low-pass segment was used as scaling function).

$$h_{-1} = \frac{(1 - \cos \alpha + \sin \alpha) \cdot (1 + \cos \beta - \sin \beta) - 2\sin \beta \cos \alpha}{4}$$
(15)

$$h_0 = \frac{1 + \cos(\alpha - \beta) + \sin(\alpha - \beta)}{2} \tag{16}$$

$$h_1 = \frac{1 + \cos(\alpha - \beta) - \sin(\alpha - \beta)}{2} \tag{17}$$

$$h_2 = 1 - h_{-2} - h_0 \tag{18}$$

$$h_3 = 1 - h_{-1} - h_1 \tag{19}$$

Using $\alpha = 2^{1/12}$ and $\beta = 0$ we have a set of 4 coefficients we named *chroma4* and using $\alpha = 2^{1/12}$ and $\beta = 2^{2/12} - \alpha$ we have a set of 6 coefficients we named *chroma6*.

Signals were converted from RIFF/WAV format to a text numeric vector and splitted into files with 4096 samples from attack and steady-state parts. Using a similar algorithm as described by Mallat [16], each transformation was splitted into a high-pass and lowpass segment. The high-pass was discarded and the low-pass was used as input for a new transformation. We studied the signal reconstruction from the low-pass for each step (decimated by a factor of 2, 4 and 8) until the low-pass segment could yield a signal reconstruction without significant loss of quality. The results of transform and recovery of the signal were compared to the original sound using a STFT analysis.

Wavelet coefficients were used as low-pass and high-pass complementary filters that can be written as a Finite Impulse Response (FIR) filter by the equation:

$$y_k = \sum_{t=-\infty}^{\infty} c_{(k-t)} \cdot x_t \tag{20}$$

where y_k is the output of a signal x_k convolved with $c_{(k-t)}$.

Results

Although we have analysed all frequencies of each instrument's notes we present example results for low sounds of the bassoon and characteristic sounds of the French horn, since these sounds are more difficult to analyse using traditional Fourier methods. Low sounds of the bassoon present an overlap due to the small difference between its harmonics which can not be well visualized in Fourier spectrum. Besides, the high energy harmonics are found around 500 Hz and, considering low sounds, this can be located far away from the fundamental frequency. Sounds of French horn were choosen because of its harmonic richness.

The harmonic energies of each segment reffer to a 100 samples size window of STFT of attack and steady-state sections of its envelope. Windows are represented by t_n and values are absolute magnitude around n for $n = 1 \dots 5$.

Sound signals reconstructed after using *chroma4* and *chroma6* wavelet transforms showed no difference to the original recorded sound for all notes of the french horn. As we have shown before [8], when compared to other DWT coefficients (Haar, Daubechies4 and Coiflet), these coefficients yields better results.

Table 2 shows the frequency and magnitude of the highest energy harmonics of the bassoon. We noticed a slight variation in sound reconstruction but it does not represent a change on sound quality. Graphics representation of the bassoon signals (see figures 2, 3 and 4) compare the original and recovered sound after 4 step transforms using *chroma4* and *chroma6* coefficients.

We have also tested more than four steps transforms and compared to other wavelet coefficients (e.g. Haar, Daubechies4, Daubechies6 and Coiflet) and we have obtained some sound distortion. Analysis showed a pattern repetition of the centroid section in harmonic basis. This is more characteristic when using *chroma4* coefficients and sugests we can use it to study instrument sound signatures or quality once we could stablish some standards. We are carrying out other researches on this matter.

Conclusion

The set of new wavelet coefficients showed to be stable and yields good results for instrument sounds analysis. For all tested signals, results were very consistent allowing the decomposition, analysis and reconstruction of sound signals and very accurate identification of sound events at specific data segments of interest. Although compression of signals was not studied, for it was not the scope of this paper, it has to be studied to verify its

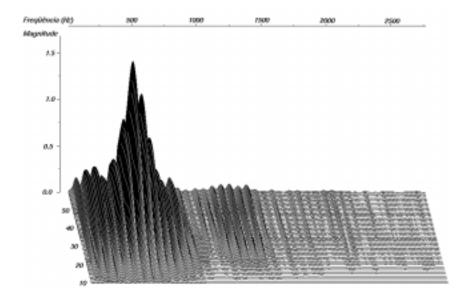


Figure 2: Recorded sound spectrum of the attack section of a bassoon playing a low C (~ 64.60 Hz).

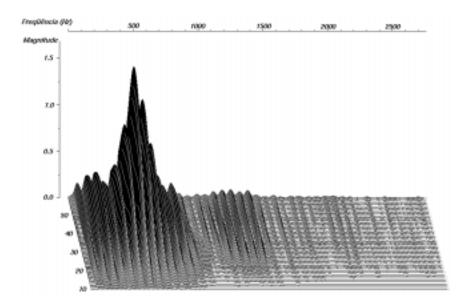


Figure 3: Recovered sound spectrum of the attack section of a bassoon playing a low C (~ 64.60 Hz) after transformation using chroma4 wavelet coefficient.

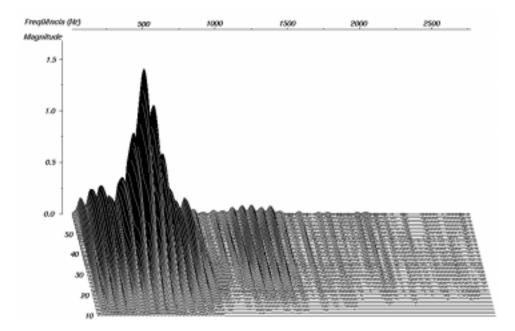


Figure 4: Recovered sound spectrum of the attack section of a bassoon playing a low C (~ 64.60 Hz) after transformation using chroma6 wavelet coefficient.

application on this domain. Once transforms and data recovering are precise, using windowing methods and convolution with those coefficients can also ease the spectral analysis and provide means for the calculation of transfer functions to be used on synthesizers and music composition. The study of the distortion produced with transformations above 8 steps of the MRA needs to be carried out in an attempt to verify its applicability in sound centroid analysis and quality control of accoustic instrument construction.

Acknowledgements

This research was sponsored by Conselho Nacional de Pesquisa (CNPq), Universidade Federal de Uberlândia (UFU), Programa Institucional de Bolsas de Iniciação Científica (PIBIC/CNPq). We also thank Centro de Processamento de Alto Desempenho de Minas Gerais (CENAPAD-MG), where great part of this work was computed.

References

[1] BRADLEY, J. N.; BRISLAWN, C. M. & HOPPER, T. "The FBI wavelet/scalar quantization standard for grey-scale fingerprint image compression." in: Visual In-

formation Processing, II Vol., Proceedings of SPIE, Orlando, Florida.: SPIE, pp. 293-304, 1993.

- [2] BRISLAWN, C. M. "Fingerprints go digital", Notices of the A.M.S., 42, Nr. 11 pp. 1278-1283, 1995.
- [3] CODY, M. A. "The Wavelet Transform Beyond Fourier Transforms." Dr. Dobb's Journal, M & T Publishing Inc., April, 12 pp., 1992.
- [4] DAUBECHIES, I. "Where do Wavelets Come From? A Personal Point of View." Proc. of IEEE, vol. 84, no. 4, 1996.
- [5] DAUBECHIES, I. "Discrete series of coherent states and their use in signal analysis." *Tech. Rep.*, Courant Institute of Mathematical Sciences, New York, sem data.
- [6] DAUBECHIES, I. Ten Lectures on Wavelets, CBMS-NFS Regional Conf. Series in Appl. Math., Vol 61. Society for Industrial and Applied Mathematics, Philadelphia, PA, 1992.
- [7] DOVICCHI, J. C. Novos Coeficientes Wavelets Baseados em Intervalos Musicais para Análise de Timbres de Instrumentos Acústicos, PhD Thesis, Universidade Federal de Uberlândia, 183 pp., 1999.
- [8] DOVICCHI, J. C.; CARRIJO, G. A.; LIMA, L. "Fourier Transforms and Wavelets: a Combined Technique for Musical Signal Analysis.", *Proceedings of the Conference* on Mathematical and Computational Methods in Music, Diderot'99., Universidade de Viena, Viena, 13 pp., 1999.
 http://www.demac.ufu.br/lab/papers/fft-wav.ps
- [9] DOVICCHI, J. C.; CARRIJO, G.; LIMA, L. "Music Based Coefficients for Wavelets Transform: a Contribution to Musical Signal Analysis." accept at the 108th Convention of the Audio Engineering Society, 108th AES Convention, Paris, Feb. 2000.
- [10] COOLEY, J. W.; TUKEY, J. W. "An Algorithm for the Machine Calculation of Complex Fourier Series." Math of Computation, vol. 19, pp. 297–301, 1965.
- [11] GREENVLATT, S. A. "Wavelets in econometrics", The Maple Tech. Newsletter, pp. 10-16, 1994.
- [12] GROSSMAN, A. e MORLET, J. "Decomposition of Hardy functions into squareintegrable wavelets of constant shape." SIAM J. Math. Anal., vol. 15, pp. 723–736, 1984.
- [13] KOBAYASHI, M. "Listening for defects: wavelet-based acoustical signal processing in Japan." SIAM News, (March), p. 24, 1996.

- [14] KOBAYASHI, M. "Netting namazu: earthquakes and Japanese wavelet research." SIAM News, (July/August), p. 20, 1996.
- [15] LEMARIÉ, P. G. "Continuité sur les espaces de Besov des opérateurs définis par les intégrales singulières." Annales de l'Institute Fourier, appud: Mallat, S.G. (1989). IEEE Trans. on Pattern Analysis and Machine Intelligence, vol. 11, pp. 674-693, 1989.
- [16] MALLAT, S. A. "Theory for MultiresolutionSignal Decomposition: The Wavelet Representation.", IEEE Trans. Pattern Anal. Machine Intelligence, 11, pp. 674-693, 1989.
- [17] MEYER, Y. "Principe d'incertitude, bases hilbertiennes et algèbres d'operateurs." Séminaire Bourbaki, vol. 662, 1986.
- [18] MEYER, Y. Wavelets Algorithms & Aplications, trad. Robert D. Ryan, 2^a Ed. (1994), Philadelphia: SIAM - Society for Industrial and Applied Mathematics, 1993.
- [19] POLLEN, D. "Parametrization of compactly supported Wavelets", Tech. Report, Aware Inc., 1989.
- [20] STRANG, G. "Wavelet transforms versus Fourier transforms", Bulletin of the A.M.S., 28, No. 2 (April), pp. 288-305, 1993.

signal	frequency	t_1	t_2	t_3	t_4	t_5
original	441.43	0.6996	3.3319	5.7855	6.2912	5.7680
Chroma4	441.43	0.6996	3.3321	5.7860	6.2918	5.7701
Chroma6	441.43	0.6988	3.3283	5.7787	6.2824	5.7616
original	882.86	0.2538	1.2277	2.1117	2.2623	2.0957
Chroma4	882.86	0.2535	1.2264	2.1091	2.2591	2.0941
Chroma6	882.86	0.2542	1.2278	2.1094	2.2582	2.0922
original	1324.29	0.0632	0.3432	0.6033	0.6418	0.6201
Chroma4	1324.29	0.0630	0.3427	0.6028	0.6413	0.6182
Chroma6	1324.29	0.0638	0.3451	0.6057	0.6441	0.6211
original	1765.72	0.0407	0.2009	0.3366	0.3471	0.3383
Chroma4	1765.72	0.0410	0.2016	0.3375	0.3484	0.3355
Chroma6	1765.72	0.0406	0.2008	0.3367	0.3476	0.3385
original	2207.15	0.0320	0.1362	0.2057	0.2035	0.1956
Chroma4	2207.15	0.0322	0.1363	0.2052	0.2030	0.1916
Chroma6	2207.15	0.0319	0.1357	0.2042	0.2030	0.1922
original	2648.58	0.0082	0.0281	0.0364	0.0377	0.0451
Chroma4	2648.58	0.0085	0.0297	0.0387	0.0399	0.0451
Chroma6	2648.58	0.0083	0.0286	0.0364	0.0369	0.0421
original	3090.01	0.0074	0.0250	0.0284	0.0220	0.0169
Chroma4	3090.01	0.0074	0.0263	0.0306	0.0237	0.0188
Chroma6	3090.01	0.0075	0.0254	0.0274	0.0225	0.0154
original	3531.45	0.0011	0.0089	0.0156	0.0148	0.0182
Chroma4	3531.45	0.0016	0.0097	0.0162	0.0158	0.0211
Chroma6	3531.45	0.0012	0.0102	0.0166	0.0136	0.0218
original	3972.88	0.0036	0.0108	0.0088	0.0049	0.0083
Chroma4	3972.88	0.0037	0.0125	0.0109	0.0058	0.0085
Chroma6	3972.88	0.0039	0.0117	0.0094	0.0067	0.0056
original	4414.31	0.0017	0.0021	0.0008	0.0007	0.0024
Chroma4	4414.31	0.0016	0.0018	0.0012	0.0006	0.0046
Chroma6	4414.31	0.0013	0.0021	0.0012	0.0008	0.0045
original	5297.17	0.0013	0.0018	0.0017	0.0024	0.0053
Chroma4	5297.17	0.0011	0.0019	0.0022	0.0022	0.0048
Chroma6	5297.17	0.0013	0.0015	0.0001	0.0020	0.0046
original	5738.60	0.0024	0.0047	0.0032	0.0060	0.0069
Chroma4	5738.60	0.0025	0.0056	0.0033	0.0065	0.0091
Chroma6	5738.60	0.0027	0.0063	0.0045	0.0074	0.0085
original	6180.03	0.0012	0.0024	0.0015	0.0012	0.0024
Chroma4	6180.03	0.0010	0.0030	0.0023	0.0014	0.0033
Chroma6	6180.03	0.0014	0.0031	0.0009	0.0015	0.0037

Table 1: Sound of French horn playing an A (~ 440 Hz), comparison of original sound and recovered after transformation with chroma4 and chroma6. Steady-state, $MAG_{(max)} = 6.2920$ at 441.4 Hz.

signal	frequency	t_1	t_2	t_3	t_4	t_5
original	323.00	0.0150	0.1672	0.4218	0.5365	0.4915
Chroma4	323.00	0.0150	0.1674	0.4225	0.5377	0.4926
Chroma6	323.00	0.0147	0.1662	0.4206	0.5349	0.4910
original	387.60	0.0225	0.2622	0.6790	0.8621	0.8048
Chroma4	387.60	0.0225	0.2623	0.6799	0.8631	0.8054
Chroma6	387.60	0.0222	0.2605	0.6768	0.8591	0.8028
original	452.20	0.0266	0.3308	0.9116	1.1945	1.2027
Chroma4	452.20	0.0266	0.3308	0.9116	1.1938	1.2025
Chroma6	452.20	0.0262	0.3286	0.9083	1.1899	1.1980
original	516.80	0.0213	0.2661	0.6794	0.7578	0.8655
Chroma4	516.80	0.0213	0.2659	0.6783	0.7561	0.8652
Chroma6	516.80	0.0210	0.2642	0.6768	0.7556	0.8619
original	581.40	0.0116	0.1458	0.3637	0.4034	0.4793
Chroma4	581.40	0.0116	0.1454	0.3627	0.4031	0.4793
Chroma6	581.40	0.0115	0.1455	0.3635	0.4017	0.4770

Table 2: Comparison of frequency energies of a bassoon playing a C (~ 64.60 Hz). Attack section $MAG_{(max)} = 1.6760$ at 463.0 Hz. Values with significant differences in magnitude ($\delta \geq 0.002$) are in bold face characters.